Airport Advisory Commission

Alvaro Castillo

Wayne Chaney Sr. Vice Chair

Jeffrey Anderson

Katie Larson

Rita Nayak

Miles Nevin

Geetanjali Reuben

Jeff Rowe

Mary Sophiea



Cynthia Guidry Director

Juan López-Rios Deputy Airport Director

Ken Mason
Executive Assistant

Claudia Lewis
Manager of Administration
& Finance

Ron Reeves
Airport Operations & Facilities
Manager

Ambi Thurai Engineering Officer

Dale Worsham Administrative Officer

Karl Zittel Airside Operations Officer

Matthew Brookes
Airport Properties Officer

Scott Garrett
Facilities Management Officer

Mony Chhey
Financial Services Officer

Scott Korobkin
Superintendent of Safety and
Security

Kate Kuykendall
Public Affairs Officer

Ryan McMullan
Noise & Environmental Affairs
Officer







Long Beach Airport Monthly Noise Report May 2020

COMMERCIAL AIRCRAFT LATE NIGHT ACTIVITY LGB Current Month & Calendar Year-To-Date Statistics (10 PM- 7AM) May 2020

	May			Calendar Year-To-Date		
10PM - 11PM Activity	2020	2019	Change	2020	2019	Change
Air Carrier & Commuter Operations	600	2,863	-79.0%	9,392		-28.0%
American/Mesa/SkyWest Airlines	0	3	-100.0%	0	5	-100.0%
Delta/SkyWest/Compass Airlines	0	1	-100.0%	7	13	-46.2%
FedEx	0	0		0	0	
Hawaiian Airlines	0	0		1	3	-66.7%
JetBlue Airways	0	8	-100.0%	21	62	-66.1%
Southwest Airlines	0	1	-100.0%	0	4	-100.0%
UPS	0	0		0	0	
Subtotal 10PM-11PM	0	13	-100.0%	29	87	-66.7%
11PM- 7AM Activity	2020	2019	Change	2020	2019	Change
American/Mesa/SkyWest Airlines	0	2	-100.0%	0	2	-100.0%
Delta/SkyWest/Compass Airlines	0	0		0	3	-100.0%
FedEx	0	0		0	0	
Hawaiian Airlines	0	1	-100.0%	2	2	0.0%
JetBlue Airways	0	5	-100.0%	16	33	-51.5%
Southwest Airlines	0	0		0	0	
UPS	0	0		0	2	-100.0%
Subtotal 11PM-7AM	0	8	-100.0%	18	42	-57.1%
TOTAL	0	21	-100.0%	47	129	-63.6%

Notes:

0.0% (0 of 600) of total commercial operations occurred between 10pm - 7am.

0.0 flights - Nightly average for all late night (10:00 PM — 7:00 AM) commercial flights, includes unanticipated delays.

0.0 flights - Nightly average for commercial flights after 11 PM.

AIRPORT NOISE VIOLATIONS LGB Current Month & Calendar Year-To-Date Statistics May 2020

		May		(Calendar Ye	ar-To-Date	
Air Carrier Noise Violations	2020	2019	Change		2020	2019	Change
American/Mesa/SkyWest	0	3	-100.0%		0	4	-100.0%
Delta/SkyWest/Compass	0	0			1	2	-50.0%
FedEx	0	0			0	0	
Hawaiian Airlines	0	1	-100.0%		2	2	0.0%
JetBlue Airways	0	4	-100.0%		14	36	-61.1%
Southwest Airlines	0	0			0	0	
UPS	0	0			0	1	-100.0%
Subtotal	0	8	-100.0%		17	45	-62.2%
Commuter Noise Violations	2020	2019	Change		2020	2019	Change
American/SkyWest Airlines	0	0			0	0	
Delta/SkyWest/Compass	0	0			0	0	
Subtotal	0	0			0	0	
Non-Commercial Noise Violations	2020	2019	Change		2020	2019	Change
All GA, Charter & Other	1	14	-92.9%		37	61	-39.3%
TOTAL	1	22	-95.5%		54	106	-49.1%
Monetary Fines	2020	2019			2020	2019	
Airport Surcharges	\$0	\$2,700			\$6,500	\$16,300	
Consent Decree	\$0	24,000			\$72,000	\$180,000	
TOTAL	\$0	\$26,700			\$78,500	\$196,300	

AIRPORT OPERATIONS LGB Current Month & Calendar Year-To-Date Statistics May 2020

	May			Calendar Year-To-Date			
Airport Operations (FAA)	2020	2019	Change	2020	2019	Change	
Air Carrier + Commuter Carriers	600	2,863	-79.0%	9,392	13,048	-28.0%	
Air Taxi + General Aviation	19,808	23,362	-15.2%	98,248	112,400	-12.6%	
Military Operations	111	83	33.7%	522	575	-9.2%	
Total Aircraft Operations	20,519	26,308	-22.0%	108,162	126,023	-14.2%	

Notes:

0.005% (1 of 20,408) of the Airport's total aircraft operations (Commercial & GA) resulted in an aircraft noise violation. 0.0% (0 of 600) of the Airport's Commercial operations (Commercial & Commuter) resulted in an aircraft noise violation.

AIRCRAFT NOISE VIOLATORS May 2020 OWNERNAME DATE TIME A/D RWY FLIGHT # A/C TYPE ORIG/DEST LIMIT STATUS SEL Venti Capital LLC 5/7/2020 0:10:09 GLF4 88 79.0 VIO

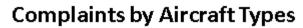
DEFINITIONS:

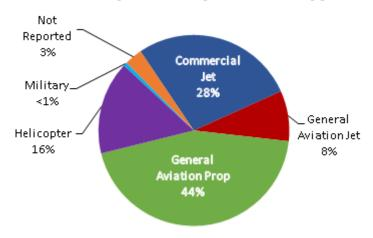
A/C Type — Aircraft Type RWY — Runway

A/D— Arrival / Departure SEL — SENEL — Single Event Noise Exposure Level (dBA)

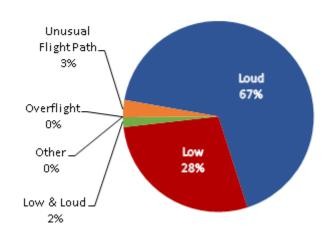
ALT ENF — Alternative Enforcement **VIO**—Violation

LGB AIRCRAFT NOISE COMPLAINTS May 2020



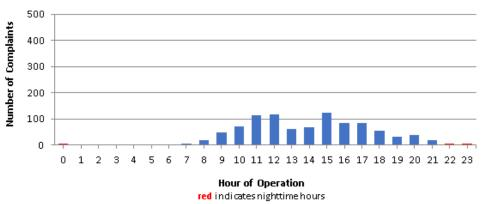


Complaints by Concern



Complaints by Zip Code						
Zip Code	Complaints	Units				
90242	4	1				
90254	7	1				
90277	1	1				
90278	94	2				
90805	23	1				
90807	31	15				
90808	18	13				
90815	3	2				
91364	4	1				
92612	233	1				
92626	194	2				
92627	8	1				
92647	229	3				
92648	92	11				
92649	5	2				
92656	1	1				
92661	4	1				
92677	1	1				
92683	1	1				
92869	3	1				
Not Reported	7	7				
Grand Total	963	69				

Complaints by Time of Operation







Long Beach Airport

4100 E. Donald Douglas Drive, Long Beach, CA 90808 www.lgb.org • lgbarpt@longbeach.gov

Administration • (562) 570-2619