#### **Airport Advisory Commission**

Katie Larson Chair

Robert L. Allarte Vice Chair

**Kenneth Brown** 

Wayne Chaney Sr.

Mireya LaFarga

**Miles Nevin** 

**Geetanjali Reuben** 

**Dede Rossi** 



#### **Airport Management**

**Cynthia Guidry Director** 

Juan López-Rios Deputy Airport Director

**Ken Mason Executive Assistant** 

Claudia Lewis
Manager of Administration
& Finance

Ron Reeves
Airport Operations & Facilities
Manager

**Stephan Lum Engineering Officer** 

Dale Worsham
Development Services Officer

**Karl Zittel Airside Operations Officer** 

Matthew Brookes
Airport Properties Officer

Scott Garrett
Facilities Management Officer

Mony Chhey
Financial Services Officer

Scott Korobkin Superintendent of Safety and Security

Kate Kuykendall
Public Affairs Officer

Ryan McMullan
Noise & Environmental Affairs
Officer



# Long Beach Airport Monthly Noise Report November 2022

# COMMERCIAL AIRCRAFT LATE NIGHT ACTIVITY LGB Current Month & Calendar Year-To-Date Statistics (10 PM- 7AM) November 2022

		Novemb	er	Calendar Year-To-Date		
10PM - 11PM Activity	2022	2021	Change	2022	2021	Change
Air Carrier & Commuter Operations	2,739	2,723	0.6%	29,295	22,391	30.8%
American/Mesa/SkyWest/Envoy	0	0		0	2	-100.0%
Delta/SkyWest Airlines	4	1	300.0%	27	13	107.7%
Hawaiian Airlines	0	0	l I	3	3	0.0%
Southwest Airlines	2	1	100.0%	40	34	17.6%
UPS	0	0	l I	1	1	0.0%
Subtotal 10PM-11PM	6	2	200.0%	71	53	34.0%
11PM- 7AM Activity	2022	2021	Change	2022	2021	Change
American/Mesa/SkyWest/Envoy	0	3	-100.0%	0	3	-100.0%
Delta/SkyWest Airlines	0	0		2	2	0.0%
Hawaiian Airlines	0	0		4	0	100.0%
Southwest Airlines	0	0		3	2	50.0%
UPS	0	0		0	1	-100.0%
Subtotal 11PM-7AM	0	3	-100.0%	9	8	12.5%
TOTAL	6	5	20.0%	80	61	31.1%

#### Notes:

0.2% (6 of 2,739) of total commercial operations occurred between 10pm - 7am.

0.2 flights - Nightly average for all late night (10:00 PM-7:00 AM) commercial flights, includes unanticipated delays.

0.0 flights - Nightly average for commercial flights after 11 PM.

# AIRPORT NOISE VIOLATIONS LGB Current Month & Calendar Year-To-Date Statistics November 2022

	November		Calendar Year-To-Date			
Air Carrier Noise Violations	2022	2021	Change	2022	2021	Change
American/Mesa/SkyWest/Envoy	0	0		0	0	
Delta/SkyWest Airlines	0	0		2	2	0.0%
Hawaiian Airlines	0	0		3	0	100.0%
Southwest Airlines	0	0		0	1	-100.0%
UPS	0	0		0	1	-100.0%
Subtotal	0	0	0.0%	5	4	25.0%
Commuter Noise Violations	2022	2021	Change	2022	2021	Change
American/Mesa/SkyWest/Envoy	0	0		0	0	
Delta/SkyWest Airlines	0	0		0	0	
Subtotal	0	0		0	0	
Non-Commercial Noise Violations	2022	2021	Change	2022	2021	Change
All GA, Charter & Other	2	13	-84.6%	63	133	-52.6%
TOTAL	2	13	-84.6%	68	137	-50.4%
Monetary Fines	2022	2021		2022	2021	
Airport Surcharges	\$0	\$700		\$1,600	\$4,800	
Consent Decree	\$0	\$0		\$0	\$0	
TOTAL	<b>\$0</b>	\$700		\$1,600	\$4,800	

AIRPORT OPERATIONS
LGB Current Month & Calendar Year-To-Date Statistics
November 2022

	November				Calendar Year-To-Date		
Airport Operations (FAA)	2022	2021	Change		2022	2021	Change
Air Carrier + Commuter Carriers	2,739	2,723	0.6%		29,295	22,391	30.8%
Air Taxi + General Aviation	21,865	27,161	-19.5%		277,915	300,143	-7.4%
Military Operations	83	117	-29.1%		986	1,199	-17.8%
<b>Total Aircraft Operations</b>	24,687	30,001	-17.7%		308,196	323,733	-4.8%

#### Notes:

0.01% (2 of 24,604) of the Airport's total aircraft operations (Commercial & GA) resulted in an aircraft noise violation. 0.0% (0 of 2,739) of the Airport's Commercial operations (Commercial & Commuter) resulted in an aircraft noise violation.

#### **AIRCRAFT NOISE VIOLATORS November 2022** OWNERNAME DATE A/D RWY FLIGHT # A/C TYPE ORIG/DEST TIME SEL LIMIT **STATUS** 18:00:08 Private 11/5/2022 26R C152 n/a n/a VIO **Island Express** 11/5/2022 23:01:51 Α 30 S76 97.1 79.0 VIO **Holding Corp**

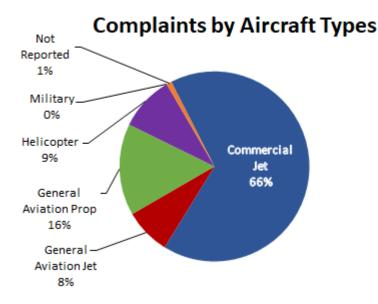
#### **DEFINITIONS:**

A/C Type — Aircraft Type SEL — SENEL — Single Event Noise Exposure Level (dBA)

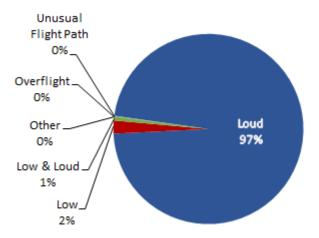
A/D — Arrival/Departure T—Touch and Go Operation

**RWY** — Runway **VIO** — Violation

## **LGB AIRCRAFT NOISE COMPLAINTS November 2022**

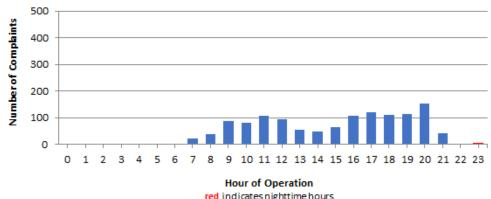


_			
comp	laints	by C	oncern



Complaints by Zip Code					
Zip Code	Complaints	Units			
90242	31	1			
90254	3	1			
90278	14	1			
90807	17	5			
90808	13	5			
91364	2	1			
92626	298	1			
92627	1	1			
92646	1	1			
92647	794	1			
92648	39	6			
92649	23	3			
92651	4	1			
92656	3	1			
92660	3	1			
92661	2	1			
92677	10	1			
92683	1	1			
Not Reported	2 2				
Grand Total 1,261 35					

### **Complaints by Time of Operation**







### **Long Beach Airport**

4100 E. Donald Douglas Drive, Long Beach, CA 90808 www.lgb.org • lgbarpt@longbeach.gov

Administration • (562) 570-2619