Airport Advisory Commission

Miles Nevin Chair

Katie Larson Vice Chair

Jeffrey Anderson

Christine Bos

Wayne Chaney Sr.

Robert L. Duarte Jr.

Mireya LaFarga

Geetanjali Reuben

Dede Rossi



Cynthia Guidry Director

Juan López-Rios Deputy Airport Director

Ken Mason
Executive Assistant

Claudia Lewis
Manager of Administration
& Finance

Ron Reeves
Airport Operations & Facilities
Manager

Ambi Thurai Engineering Officer

Dale Worsham
Administrative Officer

Karl ZittelAirside Operations Officer

Matthew Brookes
Airport Properties Officer

Scott Garrett
Facilities Management Officer

Mony Chhey Financial <u>Services Officer</u>

Scott Korobkin
Superintendent of Safety and
Security

Kate Kuykendall
Public Affairs Officer

Ryan McMullan
Noise & Environmental Affairs
Officer







Long Beach Airport

Monthly Noise Report

February 2022

COMMERCIAL AIRCRAFT LATE NIGHT ACTIVITY LGB Current Month & Calendar Year-To-Date Statistics (10 PM- 7AM) February 2022

		Februa	ry	Calend	ar Year-1	o-Date
10PM - 11PM Activity	2022	2021	Change	2022	2021	Change
Air Carrier & Commuter Operations	2,373	1,206	96.8%	5,142	2,576	99.6%
American/Mesa/SkyWest/Envoy	0	0		0	0	
Delta/SkyWest Airlines	0	0		1	0	100.0%
Hawaiian Airlines	0	1	-100.0%	1	1	0.0%
Southwest Airlines	0	0		4	0	100.0%
UPS	0	1	-100.0%	0	1	-100.0%
Subtotal 10PM-11PM	0	2	-100.0%	6	2	200.0%
11PM- 7AM Activity	2022	2021	Change	2022	2021	Change
American/Mesa/SkyWest/Envoy	0	0		0	0	
Delta/SkyWest Airlines	0	0		0	0	
Hawaiian Airlines	0	0		2	0	100.0%
Southwest Airlines	1	0	100.0%	1	0	100.0%
UPS	0	1	-100.0%	0	1	-100.0%
Subtotal 11PM-7AM	1	1	0.0%	3	1	200.0%
TOTAL	1	3	-66.7%	9	3	200.0%

Notes:

0.04% (1 of 2,373) of total commercial operations occurred between 10pm - 7am.

0.04 flights - Nightly average for all late night (10:00 PM—7:00 AM) commercial flights, includes unanticipated delays.

0.04 flights - Nightly average for commercial flights after 11 PM.

AIRPORT NOISE VIOLATIONS LGB Current Month & Calendar Year-To-Date Statistics February 2022

	February		Calendar Year-To-Date			
Air Carrier Noise Violations	2022	2021	Change	2022	2021	Change
American/Mesa/SkyWest/Envoy	0	0		0	0	
Delta/SkyWest Airlines	0	0		0	0	
Hawaiian Airlines	0	0		1	0	100.0%
Southwest Airlines	0	0		0	0	
UPS	0	1	-100.0%	0	1	-100.0%
Subtotal	0	1	-100.0%	1	1	0.0%
Commuter Noise Violations	2022	2021	Change	2022	2021	Change
American/Mesa/SkyWest/Envoy	0	0		0	0	
Delta/SkyWest Airlines	0	0		0	0	
Subtotal	0	0		0	0	
Non-Commercial Noise Violations	2022	2021	Change	2022	2021	Change
All GA, Charter & Other	6	10	-40.0%	9	17	-47.1%
TOTAL	6	11	-45.5%	10	18	-44.4%
Monetary Fines	2022	2021		2022	2021	
Airport Surcharges	\$0	\$0		\$100	\$100	
Consent Decree	\$0	\$0		\$0	\$0	
TOTAL	\$0	\$0		\$100	\$100	

AIRPORT OPERATIONS
LGB Current Month & Calendar Year-To-Date Statistics
February 2022

	February				Calen	dar Year-	To-Date
Airport Operations (FAA)	2022	2021	Change		2022	2021	Change
Air Carrier + Commuter Carriers	2,373	1,206	96.8%		5,142	2,576	99.6%
Air Taxi + General Aviation	27,536	23,222	18.6%		50,829	46,160	10.1%
Military Operations	112	113	-0.9%		216	226	-4.4%
Total Aircraft Operations	30,021	24,541	22.3%		56,187	48,962	14.8%

Notes:

0.02% (6 of 30,021) of the Airport's total aircraft operations (Commercial & GA) resulted in an aircraft noise violation.
0.00% (0 of 2,373) of the Airport's Commercial operations (Commercial & Commuter) resulted in an aircraft noise violation.

AIRCRAFT NOISE VIOLATORS February 2022 FLIGHT # A/C TYPE ORIG/DEST **OWNERNAME** DATE A/D RWY TIME SEL LIMIT **STATUS** Private 2/5/2022 15:37:35 26R C152 N/A N/A VIO Mann Aviation Inc. 2/9/2022 20:01:12 C172 VIO Μ 30 N/A N/A Private 2/13/2022 2:24:43 Т 30 P28A N/A N/A VIO 2/14/2022 2:01:26 26R C172 N/A N/A VIO Private 2/19/2022 16:28:04 VIO Private Т 26R C172 N/A N/A Fly Sky Ads LLC 2/26/2022 16:08:42 26R C150 94.5 92.0 VIO

DEFINITIONS:

A/C Type — Aircraft Type

A/D — Arrival/Departure

M—Missed Approach Operation

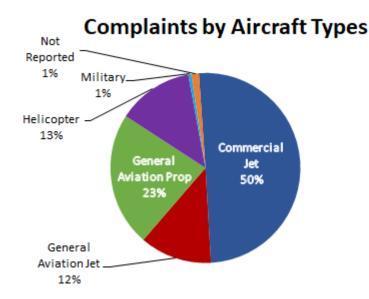
RWY — Runway

 ${f SEL}-{f SENEL}-{f Single}$ Event Noise Exposure Level (dBA)

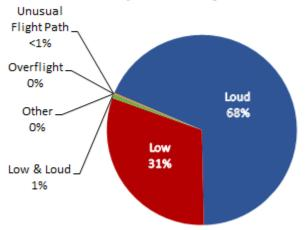
T—Touch and Go Operation

 ${\it VIO}$ —Violation

LGB AIRCRAFT NOISE COMPLAINTS February 2022

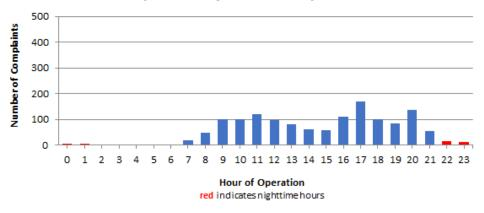


C :	_:+_	by Concern	
Lom	niaints	ov Concern	
	piaiito	wy concern	



Complaints by Zip Code					
Zip Code	Complaints	Units			
90242	3	1			
90254	1	1			
90278	64	1			
90713	1	1			
90746	7	1			
90803	1	1			
90805	2	1			
90807	75	17			
90808	3	2			
92612	26	1			
92626	443	1			
92627	6	1			
92646	1	1			
92647	698	1			
92648	38	8			
92649	2	1			
92651	1	1			
92656	18	1			
92661	1	1			
92676	1	1			
Not Reported	1	1			
Grand Total	al 1,393 45				

Complaints by Time of Operation







Long Beach Airport

4100 E. Donald Douglas Drive, Long Beach, CA 90808 www.lgb.org • lgbarpt@longbeach.gov

Administration • (562) 570-2619