#### **Airport Advisory Commission**

Alvaro Castillo Chair

Wayne Chaney Sr. Vice Chair

**Jeffrey Anderson** 

Katie Larson

**Rita Nayak** 

**Miles Nevin** 

Geetanjali Reuben

Jeff Rowe

#### **Airport Management**

Cynthia Guidry Director

Juan López-Rios Deputy Airport Director

Ken Mason Executive Assistant

Claudia Lewis Manager of Administration & Finance

Ron Reeves Airport Operations & Facilities Manager

Ambi Thurai Engineering Officer

Dale Worsham Administrative Officer

Karl Zittel Airside Operations Officer

Matthew Brookes Airport Properties Officer

Scott Garrett Facilities Management Officer

Mony Chhey Financial Services Officer

Scott Korobkin Superintendent of Safety and Security

Kate Kuykendall Public Affairs Officer

Ryan McMullan Noise & Environmental Affairs Officer **Iong beach** airport





Long Beach Airport Monthly Noise Report July 2020

# COMMERCIAL AIRCRAFT LATE NIGHT ACTIVITY

LGB Current Month & Calendar Year-To-Date Statistics (10 PM- 7AM)

# July 2020

		July		Calen	dar Year-1	o-Date
10PM - 11PM Activity	2020	2019	Change	2020	2019	Change
Air Carrier & Commuter Operations	1,150	2,933	-60.8%	11,372	18,805	-39.5%
American/Mesa/SkyWest Airlines	0	4	-100.0%	0	13	-100.0%
Delta/SkyWest/Compass Airlines	0	1	-100.0%	7	19	-63.2%
FedEx	0	0		0	0	
Hawaiian Airlines	0	0		1	3	-66.7%
JetBlue Airways	1	10	-90.0%	22	77	-71.4%
Southwest Airlines	0	2	-100.0%	0	7	-100.0%
UPS	0	0		0	0	
Subtotal 10PM-11PM	1	17	-94.1%	30	119	-74.8%
11PM- 7AM Activity	2020	2019	Change	2020	2019	Change
American/Mesa/SkyWest Airlines	0	4	-100.0%	0	9	-100.0%
Delta/SkyWest/Compass Airlines	0	1	-100.0%	0	4	-100.0%
FedEx	0	0		0	0	
Hawaiian Airlines	0	0		2	2	0.0%
JetBlue Airways	1	10	-90.0%	18	51	-64.7%
Southwest Airlines	0	0		0	0	
UPS	0	0		0	2	-100.0%
Subtotal 11PM-7AM	1	15	-93.3%	20	68	-70.6%
TOTAL	2	32	-93.8%	50	187	-73.3%

Notes:

0.2% (2 of 1,150) of total commercial operations occurred between 10pm - 7am.

0.06 flights - Nightly average for all late night (10:00 PM—7:00 AM) commercial flights, includes unanticipated delays.

0.03 flights - Nightly average for commercial flights after 11 PM.

AIRPORT NOISE VIOLATIONS LGB Current Month & Calendar Year-To-Date Statistics July 2020							
		July		(	Calendar Ye	ar-To-Date	
Air Carrier Noise Violations	2020	2019	Change		2020	2019	Change
American/Mesa Airlines	0	4	-100.0%		0	11	-100.0%
Delta/SkyWest/Compass	0	1	-100.0%		1	4	-75.0%
FedEx	0	0			0	0	
Hawaiian Airlines	0	0			2	2	0.0%
JetBlue Airways	1	10	-90.0%		16	54	-70.4%
Southwest Airlines	0	0			0	0	
UPS	0	0			0	1	-100.0%
Subtotal	1	15	-93.3%		19	72	-73.6%
Commuter Noise Violations	2020	2019	Change		2020	2019	Change
American/SkyWest Airlines	0	0			0	0	
Delta/SkyWest/Compass	0	0			0	0	
Subtotal	0	0			0	0	
Non-Commercial Noise Violations	2020	2019	Change		2020	2019	Change
All GA, Charter & Other	12	11	9.1%		54	91	-40.7%
TOTAL	13	26	-50.0%		73	163	-55.2%
Monetary Fines	2020	2019			2020	2019	
Airport Surcharges	\$0	\$4,500			\$6 <i>,</i> 800	\$25 <i>,</i> 000	
Consent Decree	\$0	\$60,000			\$78 <i>,</i> 000	\$288,000	
TOTAL	<b>\$0</b>	\$64,500			\$84,800	\$313,000	

LGB Currer	AIRPORT OPERATIONS LGB Current Month & Calendar Year-To-Date Statistics July 2020						
	July Calendar Year-To-Date						
Airport Operations (FAA)	2020	2019	Change		2020	2019	Change
Air Carrier + Commuter Carriers	1,150	2,933	-60.8%		11,372	18,805	-39.5%
Air Taxi + General Aviation	24,763	27,068	-8.5%		145,042	164,061	-11.6%
Military Operations	127	73	74.0%		748	740	1.1%
Total Aircraft Operations	26,040	30,074	-13.4%		157,162	183,606	-14.4%

Notes:

0.05% (13 of 25,913) of the Airport's total aircraft operations (Commercial & GA) resulted in an aircraft noise violation. 0.09% (1 of 1,150) of the Airport's Commercial operations (Commercial & Commuter) resulted in an aircraft noise violation.

AIRCRAFT NOISE VIOLATORS										
July 2020										
OWNERNAME	DATE	TIME	A/D	RWY	FLIGHT #	A/C TYPE	ORIG/DEST	SEL	LIMIT	STATUS
Mann Aviation Inc.	7/2/2020	4:50:14	D	30		C172		84.1	79.0	VIO
Private	7/5/2020	23:49:26	А	30		P32R		84.5	79.0	VIO
Private	7/7/2020	19:14:34	Т	26R		C172		n/a	n/a	VIO
Private	7/7/2020	19:46:16	Т	26R		C152		n/a	n/a	VIO
So. Cal Flyers LLC	7/11/2020	5:42:55	D	30		C510		83.7	79.0	VIO
JetBlue Airways	7/12/2020	23:25:20	А	30	JBU531	A320	SLC	91.8	79.0	VIO + Alt Enf
Private	7/16/2020	14:44:12	D	26R		BE60		95.1	92.0	VIO
Robin Motorsports And Aviation LLC	7/20/2020	5:53:23	D	30		SR22		83.0	79.0	VIO
Van Horn Aviation LLC	7/21/2020	15:21:20	D	26L		T-6G		101.2	95.0	VIO
ToView Aviation LLC	7/22/2020	19:22:46	Т	26R		LTSP		n/a	n/a	VIO
Private	7/22/2020	19:44:12	Т	26R		C172		n/a	n/a	VIO
JPH LLC	7/27/2020	0:16:51	А	30		C500		81.8	79.0	VIO
Private	7/29/2020	20:24:49	D	26R		P32T		94.2	92.0	VIO

**DEFINITIONS:** 

A/C Type — Aircraft Type

A — Arrival

**ALT ENF** — Alternative Enforcement

**D** — Departure

**RWY** — Runway

SEL — SENEL — Single Event Noise Exposure Level (dBA)

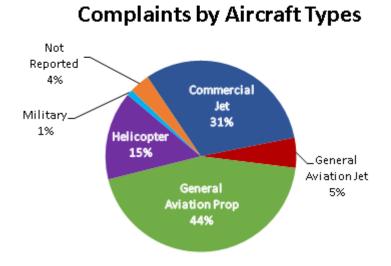
**VIO**—Violation

 $\mathbf{T}-\!\!\!\!\!\!-\!\!\!\!\!\!\operatorname{Touch}$  and Go

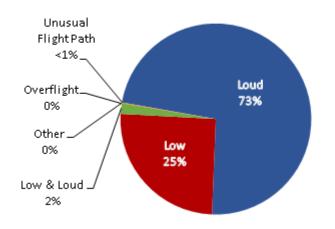
**VIO**—Violation

## LGB AIRCRAFT NOISE COMPLAINTS

July 2020

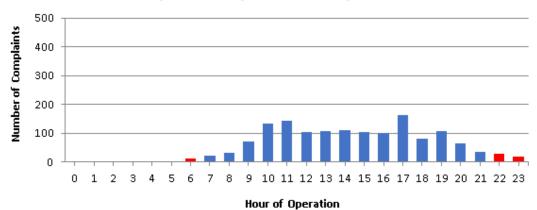


### **Complaints by Concern**



Complaints by Zip Code					
Zip Code	Complaints	Units			
90242	2	1			
90278	234	1			
90712	43	1			
90740	3	1			
90755	1	1			
90805	15	3			
90807	122	24			
90808	4	2			
90815	6	5			
91364	1	1			
92612	220	1			
92615	1	1			
92626	244	1			
92627	10	2			
92647	351	2			
92648	137	10			
92649	26	4			
92651	2	1			
92656	1	1			
92660	4	1			
92661	3	1			
92869	16	1			
Not Reported	10	8			
Grand Total	1,456	74			





red indicates nighttime hours





### Long Beach Airport

4100 E. Donald Douglas Drive, Long Beach, CA 90808 www.lgb.org • lgbarpt@longbeach.gov

Administration • (562) 570-2619