Airport Advisory Commission

Alvaro Castillo

Wayne Chaney Sr. Vice Chair

Jeffrey Anderson

Katie Larson

Rita Nayak

Miles Nevin

Geetanjali Reuben

Jeff Rowe

Mary Sophiea



Cynthia Guidry
Director

Juan López-Rios Deputy Airport Director

Ken Mason
Executive Assistant

Claudia Lewis
Manager of Administration
& Finance

Ron Reeves
Airport Operations & Facilities
Manager

Ambi Thurai Engineering Officer

Dale Worsham Administrative Officer

Karl ZittelAirside Operations Officer

Matthew Brookes
Airport Properties Officer

Scott Garrett
Facilities Management Officer

Mony Chhey
Financial Services Officer

Scott Korobkin
Superintendent of Safety and
Security

Kate Kuykendall
Public Affairs Officer

Ryan McMullan Noise & Environmental Affairs Officer







Long Beach Airport Monthly Noise Report June 2020

COMMERCIAL AIRCRAFT LATE NIGHT ACTIVITY LGB Current Month & Calendar Year-To-Date Statistics (10 PM- 7AM) June 2020

		June		Calend	ar Year-T	o-Date
10PM - 11PM Activity	2020	2019	Change	2020	2019	Change
Air Carrier & Commuter Operations	830	2,824	-70.6%	10,222	15,872	-35.6%
American/Mesa/SkyWest Airlines	0	4	-100.0%	0	9	-100.0%
Delta/SkyWest/Compass Airlines	0	5	-100.0%	7	18	-61.1%
FedEx	0	0		0	0	
Hawaiian Airlines	0	0		1	3	-66.7%
JetBlue Airways	0	5	-100.0%	21	67	-68.7%
Southwest Airlines	0	1	-100.0%	0	5	-100.0%
UPS	0	0		0	0	
Subtotal 10PM-11PM	0	15	-100.0%	29	102	-71.6%
11PM- 7AM Activity	2020	2019	Change	2020	2019	Change
American/Mesa/SkyWest Airlines	0	3	-100.0%	0	5	-100.0%
Delta/SkyWest/Compass Airlines	0	0		0	3	-100.0%
FedEx	0	0		0	0	
Hawaiian Airlines	0	0		2	2	0.0%
JetBlue Airways	1	8	-87.5%	17	41	-58.5%
Southwest Airlines	0	0		0	0	
UPS	0	0		0	2	-100.0%
Subtotal 11PM-7AM	1	11	-90.9%	19	53	-64.2%
TOTAL	1	26	-96.2%	48	155	-69.0%

Notes:

^{0.1% (1} of 830) of total commercial operations occurred between 10pm - 7am.

 $^{0.03 \} flights - \ Nightly \ average \ for \ all \ late \ night \ (10:00 \ PM-7:00 \ AM) \ commercial \ flights, \ includes \ unanticipated \ delays.$

^{0.03} flights - Nightly average for commercial flights after 11 PM.

AIRPORT NOISE VIOLATIONS LGB Current Month & Calendar Year-To-Date Statistics June 2020

	June		(Calendar Ye			
Air Carrier Noise Violations	2020	2019	Change		2020	2019	Change
American/Mesa Airlines	0	3	-100.0%		0	7	-100.0%
Delta/SkyWest/Compass	0	1	-100.0%		1	3	-66.7%
FedEx	0	0			0	0	
Hawaiian Airlines	0	0			2	2	0.0%
JetBlue Airways	1	8	-87.5%		15	44	-65.9%
Southwest Airlines	0	0			0	0	
UPS	0	0			0	1	-100.0%
Subtotal	1	12	-91.7%		18	57	-68.4%
Commuter Noise Violations	2020	2019	Change		2020	2019	Change
American/SkyWest Airlines	0	0			0	0	
Delta/SkyWest/Compass	0	0			0	0	
Subtotal	0	0			0	0	
Non-Commercial Noise Violations	2020	2019	Change		2020	2019	Change
All GA, Charter & Other	5	19	-73.7%		42	80	-47.5%
TOTAL	6	31	-80.6%		60	137	-56.2%
Monetary Fines	2020	2019			2020	2019	
Airport Surcharges	\$300	\$4,200			\$6,800	\$20,500	
Consent Decree	\$6,000	\$48,000			\$78,000	\$228,000	
TOTAL	\$6,300	\$52,200			\$84,800	\$248,500	

AIRPORT OPERATIONS LGB Current Month & Calendar Year-To-Date Statistics June 2020

	June			Calendar Year-To-Date		
Airport Operations (FAA)	2020	2019	Change	2020	2019	Change
Air Carrier + Commuter Carriers	830	2,824	-70.6%	10,222	15,872	-35.6%
Air Taxi + General Aviation	22,031	24,593	-10.4%	120,279	136,993	-12.2%
Military Operations	99	92	7.6%	621	667	-6.9%
Total Aircraft Operations	22,960	27,509	-16.5%	131,122	153,532	-14.6%

Notes:

0.03% (10 of 22,861) of the Airport's total aircraft operations (Commercial & GA) resulted in an aircraft noise violation. 0.1% (1 of 830) of the Airport's Commercial operations (Commercial & Commuter) resulted in an aircraft noise violation.

AIRCRAFT NOISE VIOLATORS June 2020 FLIGHT # A/C TYPE ORIG/DEST **OWNERNAME** DATE TIME A/D RWY **SEL** LIMIT **STATUS** Sierra Systems 6/4/2020 10:18:39 26R C337 99.3 92.0 VIO 6/11/2020 23:59:09 JBU231 SLC 92.0 79.0 VIO + Alt Enf JetBlue Airways Α 30 A320 6/18/2020 19:37:37 30 PA30 N/A VIO Private Μ N/A Horowitz 6/21/2020 23:32:14 Α 30 B350 83.7 79.0 VIO Transportation LLC Private 6/23/2020 20:26:54 30 C182 N/A N/A VIO Μ VIO Private 6/29/2020 20:16:22 Т 26R P28A N/A N/A

DEFINITIONS:

A/C Type — Aircraft Type RWY — Runway

A — Arrival SEL — SENEL — Single Event Noise Exposure Level (dBA)

ALT ENF — Alternative Enforcement

D — Departure

T—Touch and Go

M—Missed Approach

VIO—Violation

AIR CARRIER NOISE BUDGET PERFORMANCE					
July 2019 - June 2020					
RMT#	NOISE BUDGET	ACTUAL	PERCENT BUDGET USED		
9	70.7	36.8	52.1%		
10	84.6	51.4	60.8%		

TOTAL NOISE BUDGET PERFORMANCE				
July 2019 - June 2020				
RMT#	NOISE BUDGET	ACTUAL	PERCENT BUDGET USED	
9	102.7	44.9	43.7%	
10	120.9	62.3	51.5%	

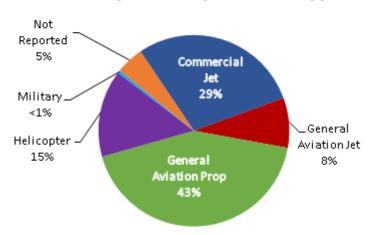
Source: Long Beach Airport Staff Calculations

DEFINITIONS:

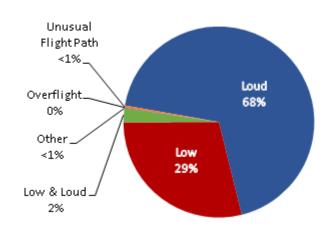
RMT — Remote Monitoring Terminal

LGB AIRCRAFT NOISE COMPLAINTS June 2020

Complaints by Aircraft Types

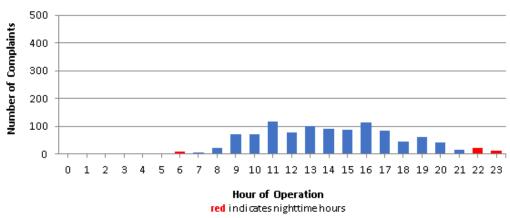


Complaints by Concern



Complaints by Zip Code				
Zip Code	Complaints	Units		
90242	9	1		
90254	9	1		
90278	71	1		
90712	16	1		
90803	1	1		
90805	10	2		
90807	40	21		
90808	5	4		
90815	4	3		
91364	1	1		
92612	254	1		
92615	4	1		
92626	229	3		
92627	3	1		
92647	221	3		
92648	132	10		
92649	6	2		
92651	2	2		
92660	1	1		
92661	2	1		
92662	2	2		
92677	1	1		
92807	3	1		
92869	24	2		
Not Reported	9	6		
Grand Total	1,059	73		

Complaints by Time of Operation







Long Beach Airport

4100 E. Donald Douglas Drive, Long Beach, CA 90808 www.lgb.org • lgbarpt@longbeach.gov

Administration • (562) 570-2619