Airport Advisory Commission

Alvaro Castillo

Wayne Chaney Sr. Vice Chair

Jeffrey Anderson

Robert L. Duarte Jr.

Katie Larson

Rita Nayak

Miles Nevin

Geetanjali Reuben



Airport Management

Cynthia Guidry
Director

Juan López-Rios Deputy Airport Director

Ken Mason
Executive Assistant

Claudia Lewis
Manager of Administration
& Finance

Ron Reeves
Airport Operations & Facilities
Manager

Ambi Thurai Engineering Officer

Dale Worsham Administrative Officer

Karl ZittelAirside Operations Officer

Matthew Brookes
Airport Properties Officer

Scott Garrett
Facilities Management Officer

Mony Chhey Financial <u>Services Officer</u>

Scott Korobkin
Superintendent of Safety and
Security

Kate Kuykendall
Public Affairs Officer

Ryan McMullan Noise & Environmental Affairs Officer



Long Beach Airport Monthly Noise Report November 2020

COMMERCIAL AIRCRAFT LATE NIGHT ACTIVITY LGB Current Month & Calendar Year-To-Date Statistics (10 PM- 7AM) November 2020

		Novemb	er	Calendar Year-To-Date		
10PM - 11PM Activity	2020	2019	Change	2020	2019	Change
Air Carrier & Commuter Operations	1,276	2,854	-55.3%	15,908	30,231	-47.4%
American/Mesa/SkyWest Airlines	0	0		0	15	-100.0%
Delta/SkyWest/Compass Airlines	3	3	0.0%	12	26	-53.8%
FedEx	0	0		0	0	
Hawaiian Airlines	0	0		1	3	-66.7%
JetBlue Airways	0	8	-100.0%	22	105	-79.0%
Southwest Airlines	0	0		0	9	-100.0%
UPS	0	0		0	0	
Subtotal 10PM-11PM	3	11	-72.7%	35	158	-77.8%
11PM- 7AM Activity	2020	2019	Change	2020	2019	Change
American/Mesa/SkyWest Airlines	0	0		0	10	-100.0%
Delta/SkyWest/Compass Airlines	0	0		0	4	-100.0%
FedEx	0	1	-100.0%	0	1	-100.0%
Hawaiian Airlines	0	0		2	2	0.0%
JetBlue Airways	0	9	-100.0%	18	72	-75.0%
Southwest Airlines	0	0		0	0	
UPS	0	0		0	3	-100.0%
Subtotal 11PM-7AM	0	10	-100.0%	20	92	-78.3%
TOTAL	3	21	-85.7%	55	250	-78.0%

Notes:

^{0.2% (3} of 1,276) of total commercial operations occurred between 10pm - 7am.

^{0.1} flights - Nightly average for all late night (10:00 PM — 7:00 AM) commercial flights, includes unanticipated delays.

^{0.0} flights - Nightly average for commercial flights after 11 PM.

AIRPORT NOISE VIOLATIONS LGB Current Month & Calendar Year-To-Date Statistics November 2020

	November		Calendar Year-To-Da		o-Date	
Air Carrier Noise Violations	2020	2019	Change	2020	2019	Change
American/Mesa/SkyWest	0	0		0	12	-100.0%
Delta/SkyWest/Compass	0	0		1	4	-75.0%
FedEx	0	1	-100.0%	0	1	-100.0%
Hawaiian Airlines	0	0		2	2	0.0%
JetBlue Airways	0	10	-100.0%	16	76	-78.9%
Southwest Airlines	0	0		0	1	-100.0%
UPS	0	0		0	1	-100.0%
Subtotal	0	11	-100.0%	19	97	-80.4%
Commuter Noise Violations	2020	2019	Change	2020	2019	Change
American/Mesa/SkyWest	0	0		0	0	
Delta/SkyWest/Compass	0	0		0	0	
Subtotal	0	0		0	0	
Non-Commercial Noise Violations	2020	2019	Change	2020	2019	Change
All GA, Charter & Other	7	6	16.7%	105	136	-22.8%
TOTAL	7	17	-58.8%	124	233	-46.8%
Monetary Fines	2020	2019		2020	2019	
Airport Surcharges	\$0	\$2,700		\$8,400	\$34,000	
Consent Decree	\$0	\$36,000		\$78,000	\$396,000	
TOTAL	\$0	\$38,700		\$86,400	\$430,000	

AIRPORT OPERATIONS						
LGB Current Month & Calendar Year-To-Date Statistics						
November 2020						

	November			Calendar Year-To-Date		
Airport Operations (FAA)	2020	2019	Change	2020	2019	Change
Air Carrier + Commuter Carriers	1,276	2,854	-55.3%	15,908	30,231	-47.4%
Air Taxi + General Aviation	23,306	22,546	3.4%	246,454	266,436	-7.5%
Military Operations	95	93	2.2%	1,139	1,115	2.2%
Total Aircraft Operations	24,677	25,493	-3.2%	263,501	297,782	-11.5%

Notes:

0.03% (7 of 24,582) of the Airport's total aircraft operations (Commercial & GA) resulted in an aircraft noise violation.
0.0% (0 of 1,160) of the Airport's Commercial operations (Commercial & Commuter) resulted in an aircraft noise violation.

AIRCRAFT NOISE VIOLATORS November 2020 OWNERNAME A/D RWY FLIGHT# A/C TYPE ORIG/DEST DATE TIME SEL LIMIT **STATUS** Eureka International 11/9/2020 12:27:41 D 26R C310 94.4 92.0 VIO Inc. Central Christian 11/11/2020 18:10:16 92.0 26R **BL17** 95.1 VIO College of Kansas Flightplan Aviation Aircraft and Training 79.0 VIO 11/14/2020 5:50:16 D 30 C510 83.2 LLC 3D Sceneshop LLC 11/15/2020 15:10:08 Т 26R C172 n/a n/a VIO 79.0 Maluhia LLC 11/21/2020 3:38:49 CL60 86.8 VIO Α 30 Golden Eagle Flyers 11/23/2020 2:09:23 88.3 79.0 VIO 30 C421 Α XCEL Jet 6:50:44 92.2 90.0 11/24/2020 30 LJ40 VIO Α Managemnet Inc.

DEFINITIONS:

A/C Type — Aircraft Type SEL — SENEL — Single Event Noise Exposure Level (dBA)

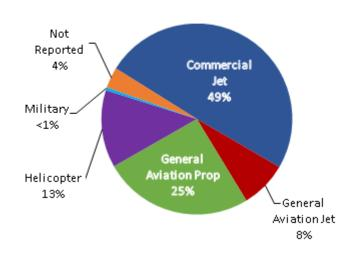
A — Arrival VIO—Violation

 ${f D}-{f D}$ eparture ${f T}-{f T}$ ouch and Go

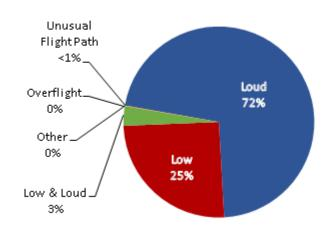
RWY — Runway **VIO**—Violation

LGB AIRCRAFT NOISE COMPLAINTS November 2020

Complaints by Aircraft Types

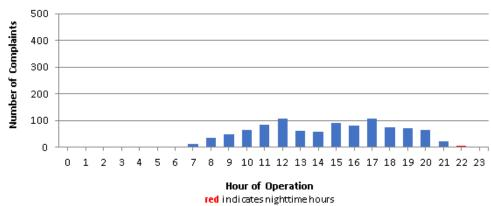


Complaints by Concern



Complaints by Zip Code					
Zip Code	Complaints	Units			
90242	3	1			
90278	129	2			
90745	1	1			
90746	26	1			
90755	4	1			
90805	11	3			
90807	21	5			
90808	2	2			
90815	6	1			
91364	1	1			
92612	11	1			
92615	2	1			
92626	250	1			
92627	2	1			
92629	2	1			
92646	1	1			
92647	412	2			
92648	77	7			
92649	23	2			
92651	1	1			
92656	3	2			
92660	4	1			
92661	2	1			
92676	1	1			
Not Reported	3	3			
Grand Total	998	44			

Complaints by Time of Operation







Long Beach Airport

4100 E. Donald Douglas Drive, Long Beach, CA 90808 www.lgb.org • lgbarpt@longbeach.gov

Administration • (562) 570-2619