Airport Advisory Commission

Jeffrey Anderson Chair

Wayne Chaney Sr. Vice Chair

Alvaro Castillo

Katie Larson

Rita Nayak

Miles Nevin

Geetanjali Reuben

Jeff Rowe

Mary Sophiea

Airport Management

Cynthia Guidry Director

Juan López-Rios Deputy Airport Director

Ken Mason Executive Assistant

Claudia Lewis Manager of Administration & Finance

Ron Reeves Airport Operations & Facilities Manager

Ambi Thurai Engineering Officer

Dale Worsham Administrative Officer

Karl Zittel Airside Operations Officer

Matthew Brookes Airport Properties Officer

Scott Garrett Facilities Management Officer

Mony Chhey Financial Services Officer

Scott Korobkin Superintendent of Safety and Security

Kate Kuykendall Public Affairs Officer

Ryan McMullan Noise & Environmental Affairs Officer **long beach** airport





Long Beach Airport Monthly Noise Report April 2020 COMMERCIAL AIRCRAFT LATE NIGHT ACTIVITY LGB Current Month & Calendar Year-To-Date Statistics (10 PM- 7AM)

April 2020

		April		Calendar Year-To-Date				
10PM - 11PM Activity	2020	2019	Change	2020	2019	Change		
Air Consist 9 Constant Operations	610	2 700	77 50/	0.702	10 105	12 70/		
Air Carrier & Commuter Operations	610	2,706	-77.5%	8,792	10,185	-13.7%		
American/Mesa/SkyWest Airlines	0	0		0	2	-100.0%		
Delta/SkyWest/Compass Airlines	0	1	-100.0%	7	12	-41.7%		
FedEx	0	0		0	0			
Hawaiian Airlines	0	0		1	3	-66.7%		
JetBlue Airways	0	10	-100.0%	21	54	-61.1%		
Southwest Airlines	0	0		0	3	-100.0%		
UPS	0	0		0	0			
Subtotal 10PM-11PM	0	11	-100.0%	29	74	-60.8%		
11PM- 7AM Activity	2020	2019	Change	2020	2019	Change		
American/Mesa/SkyWest Airlines	0	0		0	0			
Delta/SkyWest/Compass Airlines	0	0		0	3	-100.0%		
FedEx	0	0		0	0			
Hawaiian Airlines	0	0		2	1	100.0%		
JetBlue Airways	0	6	-100.0%	16	28	-42.9%		
Southwest Airlines	0	0		0	0			
UPS	0	1	-100.0%	0	2	-100.0%		
Subtotal 11PM-7AM	0	7	-100.0%	18	34	-47.1%		

TOTAL Notes:

0.0% (0 of 610) of total commercial operations occurred between 10pm - 7am.

0.0 flights - Nightly average for all late night (10:00 PM-7:00 AM) commercial flights, includes unanticipated delays.

0

18

-100.0%

47

108

-56.5%

0.0 flights - Nightly average for commercial flights after 11 PM.

AIRPORT NOISE VIOLATIONS LGB Current Month & Calendar Year-To-Date Statistics April 2020										
		April		(Calendar Year-To-Date					
Air Carrier Noise Violations	2020	2019	Change		2020	2019	Change			
American/Mesa Airlines	0	0			0	1	-100.0%			
Delta/SkyWest/Compass	0	0			1	2	-50.0%			
FedEx	0	0			0	0				
Hawaiian Airlines	0	0			2	1	100.0%			
JetBlue Airways	0	8	-100.0%		14	32	-56.3%			
Southwest Airlines	0	0			0	0				
UPS	0	0			0	1	-100.0%			
Subtotal	0	8	-100.0%		17	37	-54.1%			
Commuter Noise Violations	2020	2019	Change		2020	2019	Change			
American/SkyWest Airlines	0	0			0	0				
Delta/SkyWest/Compass	0	0			0	0				
Subtotal	0	0			0	0				
Non-Commercial Noise Violations	2020	2019	Change		2020	2019	Change			
All GA, Charter & Other	7	16	-56.3%		36	47	-23.4%			
TOTAL	7	24	-70.8%		53	84	-36.9%			
Monetary Fines	2020	2019			2020	2019				
Airport Surcharges	\$300	\$3,100			\$6 <i>,</i> 500	\$13 <i>,</i> 600				
Consent Decree	\$0	\$36,000			\$72 <i>,</i> 000	\$156,000				
TOTAL	\$300	\$39,100			\$78,500	\$169,600				

AIRPORT OPERATIONS LGB Current Month & Calendar Year-To-Date Statistics April 2020										
April Calendar Year-To-Date										
Airport Operations (FAA)	2020	2019	Change		2020	2019	Change			
Air Carrier + Commuter Carriers	610	2,706	-77.5%		8,792	10,185	-13.7%			
Air Taxi + General Aviation	11,965	22,810	-47.5%		78,440	89 <i>,</i> 038	-11.9%			
Military Operations	119	139	-14.4%		411	492	-16.5%			
Total Aircraft Operations	12,694	25,655	-50.5%		87,643	99,715	-12.1%			

Notes:

0.06% (7 of 12,575) of the Airport's total aircraft operations (Commercial & GA) resulted in an aircraft noise violation. 0.0% (0 of 610) of the Airport's Commercial operations (Commercial & Commuter) resulted in an aircraft noise violation.

AIRCRAFT NOISE VIOLATORS										
April 2020										
OWNERNAME	DATE	TIME	A/D	RWY	FLIGHT #	A/C TYPE	ORIG/DEST	SEL	LIMIT	STATUS
Bank of Utah Trustee	4/4/2020	0:36:02	А	30		GLF4		89.4	79.0	VIO
5 Star Jet LLC	4/4/2020	0:53:30	А	30		GLF4		89.9	79.0	VIO
Falcon Landing LLC	4/6/2020	0:34:56	Α	30		G650		86.8	79.0	VIO
Berry Aviation, Inc.	4/6/2020	5:49:31	А	30		E120		90.7	79.0	VIO
Valley Logistics LLC	4/8/2020	4:40:31	D	30		E55P		86.4	79.0	VIO
Elevate Jet LLC	4/21/2020	2:02:44	Α	30		E135		87.9	79.0	VIO
5 Star Jet LLC	4/24/2020	23:16:34	А	30		GLF4		89.1	79.0	VIO

DEFINITIONS:

A/C Type — Aircraft Type

A/D— Arrival / Departure

ALT ENF — Alternative Enforcement

RWY — Runway

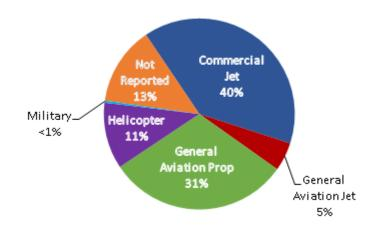
SEL — SENEL — Single Event Noise Exposure Level (dBA)

VIO—Violation

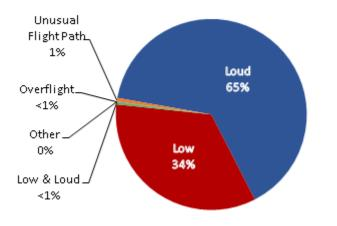
LGB AIRCRAFT NOISE COMPLAINTS

April 2020

Complaints by Aircraft Types

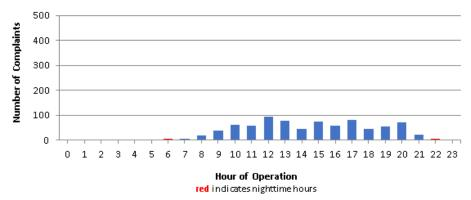


Complaints by Concern



Complaints by Zip Code Zip Code Complaints Units Not Reported **Grand Total**

Complaints by Time of Operation







Long Beach Airport

4100 E. Donald Douglas Drive, Long Beach, CA 90808 www.lgb.org • lgbarpt@longbeach.gov

Administration • (562) 570-2619