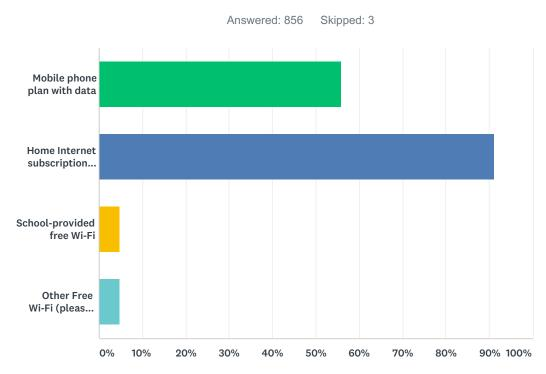
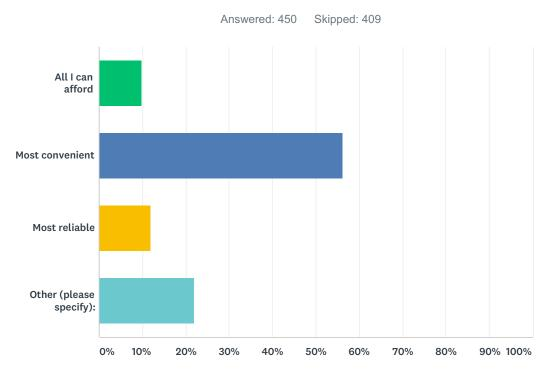
Q1 How do people in your household get Internet access for their device at home? (check all that apply):



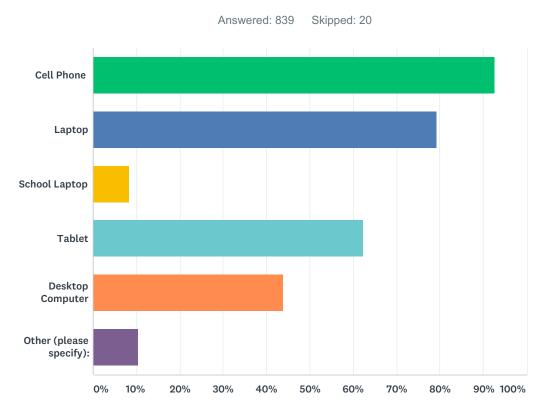
ANSWER CHOICES	RESPONSES	
Mobile phone plan with data	55.96%	479
Home Internet subscription (e.g. Charter Spectrum, Frontier)	91.24%	781
School-provided free Wi-Fi	4.91%	42
Other Free Wi-Fi (please specify):	4.91%	42
Total Respondents: 856		

Q2 Since you answered "Mobile phone plan with data" to the previous question, please answer the following question: *Why do you use the Internet primarily on your mobile device?



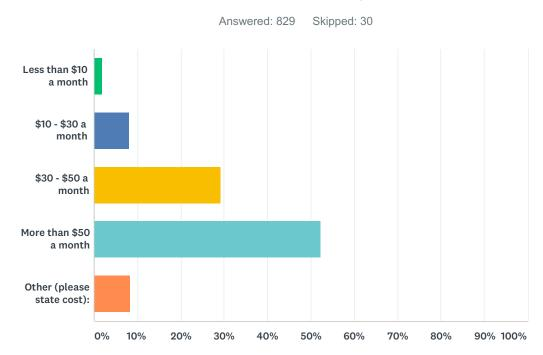
ANSWER CHOICES	RESPONSES	
All I can afford	9.78%	44
Most convenient	56.22%	253
Most reliable	12.00%	54
Other (please specify):	22.00%	99
TOTAL		450

Q3 What devices do members of your household use to access the Internet at home? (check all that apply):

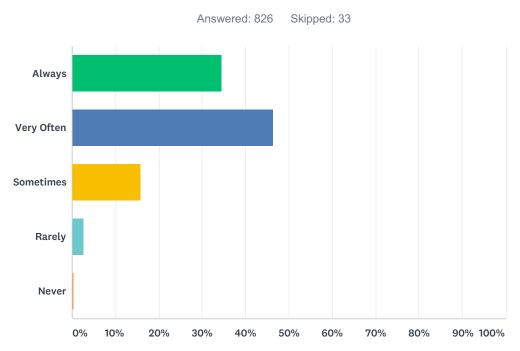


ANSWER CHOICES	RESPONSES	
Cell Phone	92.61%	777
Laptop	79.38%	666
School Laptop	8.46%	71
Tablet	62.34%	523
Desktop Computer	43.98%	369
Other (please specify):	10.37%	87
Total Respondents: 839		

Q4 What is your current bill for Internet services (excluding a cellular phone data plan)?

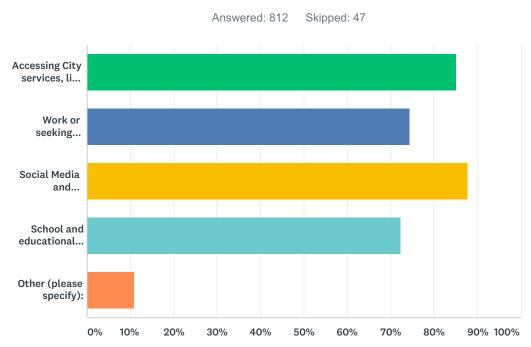


ANSWER CHOICES	RESPONSES	
Less than \$10 a month	1.93%	16
\$10 - \$30 a month	8.20%	68
\$30 - \$50 a month	29.19%	242
More than \$50 a month	52.23%	433
Other (please state cost):	8.44%	70
TOTAL		829



Q5 Is your home Internet reliable?

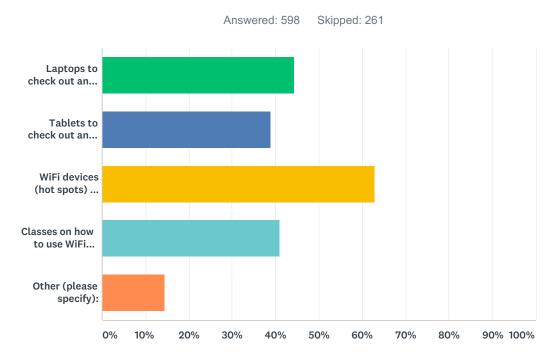
ANSWER CHOICES	RESPONSES	
Always	34.50%	285
Very Often	46.49%	384
Sometimes	15.86%	131
Rarely	2.66%	22
Never	0.48%	4
TOTAL		826



Q6 Is it adequate for ((check all that apply):
-------------------------	-------------------------

ANSWER CHOICES	RESPONSES	
Accessing City services, like paying bills online	85.22%	692
Work or seeking employment	74.51%	605
Social Media and entertainment purposes	87.93%	714
School and educational purposes	72.41%	588
Other (please specify):	10.96%	89
Total Respondents: 812		

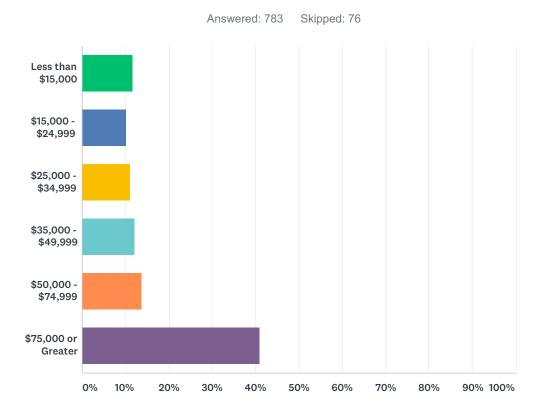
Q7 If the Long Beach Public Library offered these free services, which would you use? (check all that apply).



ANSWER CHOICES	RESPONSES	
Laptops to check out and take home	44.31%	265
Tablets to check out and take home	38.96%	233
WiFi devices (hot spots) to check out and take home to connect to the Internet	62.88%	376
Classes on how to use WiFi devices/tablets/laptops	40.97%	245
Other (please specify):	14.38%	86
Total Respondents: 598		

Q8 What is your five-digit home zip code?

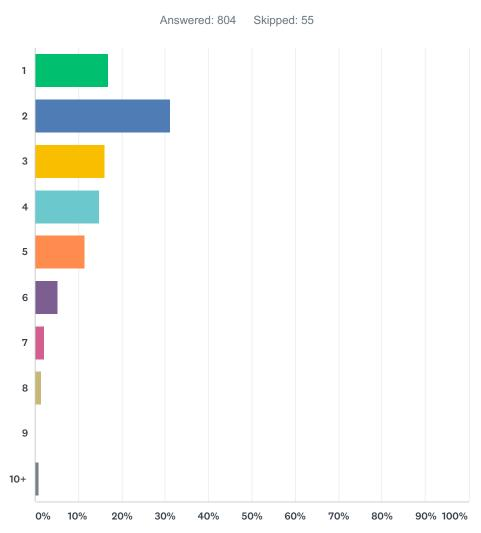
Answered: 806 Skipped: 53



Q9 What is the total combined annual income in your home?

ANSWER CHOICES	RESPONSES	
Less than \$15,000	11.75%	92
\$15,000 - \$24,999	10.34%	81
\$25,000 - \$34,999	10.98%	86
\$35,000 - \$49,999	12.13%	95
\$50,000 - \$74,999	13.79%	108
\$75,000 or Greater	41.00%	321
TOTAL		783

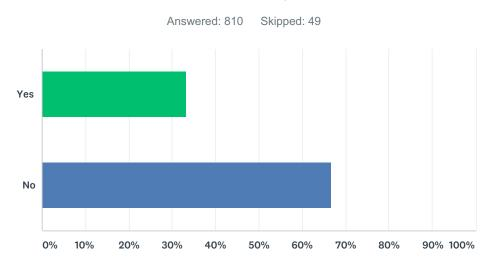
Q10 How many total people currently live in your house, including yourself? Please select a number.



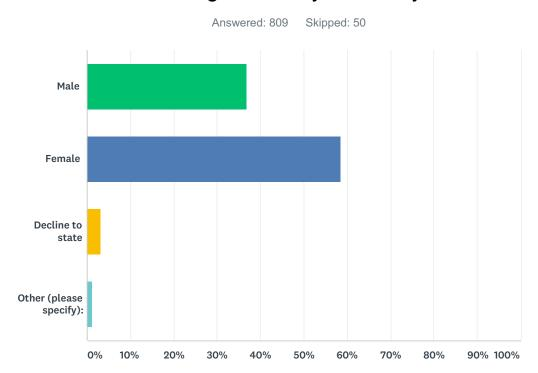
ANSWER CHOICES	RESPONSES	
1	16.92%	136
2	31.09%	250
3	16.04%	129
4	14.80%	119
5	11.57%	93
6	5.22%	42
7	1.99%	16
8	1.37%	11
9	0.25%	2
10+	0.75%	6

TOTAL

Q11 Does your household have any children in school (Kindergarten – 12th Grade)?

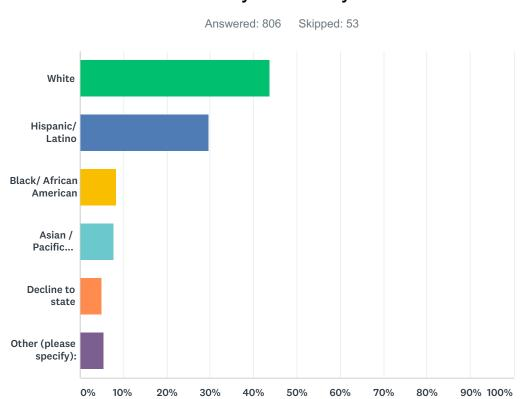


ANSWER CHOICES	RESPONSES	
Yes	33.21%	269
No	66.79%	541
TOTAL		810



Q12 What gender do you identify as?

ANSWER CHOICES	RESPONSES	
Male	36.84%	298
Female	58.59%	474
Decline to state	3.21%	26
Other (please specify):	1.36%	11
TOTAL		809



ANSWER CHOICES	RESPONSES	
White	43.67%	352
Hispanic/ Latino	29.65%	239
Black/ African American	8.44%	68
Asian / Pacific Islander	7.82%	63
Decline to state	5.09%	41
Other (please specify):	5.33%	43
TOTAL		806

Q13 Do you identify as?

Q14 In what year were you born? (Please enter a four-digit number like 1980)Year of Birth:

Answered: 792 Skipped: 67

Q15 Is there anything else you would like to share regarding your internet access or usage?

Answered: 305 Skipped: 554