### **Airport Advisory Commission**

Katie Larson Chair


**Kenneth Brown** 

Wayne Chaney Sr.

Mireya LaFarga

**Geetanjali Reuben** 

**Dede Rossi** 



## **Airport Management**

Cynthia Guidry

Juan López-Rios Deputy Airport Director

Ken Mason
Executive Assistant

Claudia Lewis
Manager of Administration &
Finance

Ron Reeves
Airport Operations & Facilities
Manager

Stephan Lum Engineering Officer

**Dale Worsham**Development Services Officer

**Terry Ward Operations Liaison Officer** 

**Scott Garrett**Facilities Management Officer

Mony Chhey Financial Services Officer

Scott Korobkin
Superintendent of Safety & Security

Kate Kuykendall Public Affairs Officer

Ryan McMullan
Noise & Environmental Affairs Officer



# Long Beach Airport Monthly Noise Report February 2023

# COMMERCIAL AIRCRAFT LATE NIGHT ACTIVITY LGB Current Month & Calendar Year-To-Date Statistics (10 PM- 7AM) February 2023

		Februai	ry	Calendar Year-To-Date			
10PM - 11PM Activity	2023 2022 Change			2023	2022	Change	
Air Carrier & Commuter Operations	2,536	2,373	6.9%	5,382	5,142	4.7%	
American/Mesa/SkyWest/Envoy	1	0	100.0%	1	0	100.0%	
Delta/SkyWest Airlines	2	0	200.0%	6	1	500.0%	
Hawaiian Airlines	0	0		0	1	-100.0%	
Southwest Airlines	3	0	300.0%	6	4	50.0%	
UPS	0	0		0	0		
Subtotal 10PM-11PM	6	0	600.0%	13	6	116.7%	
11PM- 7AM Activity	2023	2022	Change	2023	2022	Change	
American/Mesa/SkyWest/Envoy	0	0		0	0		
Delta/SkyWest Airlines	0	0		0	0		
Hawaiian Airlines	0	0		0	2	-200.0%	
Southwest Airlines	0	1	-100.0%	0	1	-100.0%	
UPS	0	0		1	0	100.0%	
Subtotal 11PM-7AM	0	1	-100.0%	1	3	-66.7%	
TOTAL	6	1	500.0%	14	9	55.6%	

# Notes:

<sup>0.2% (6</sup> of 2,536) of total commercial operations occurred between 10pm - 7am.

 $<sup>0.2 \; \</sup>text{flights} - \; \text{Nightly average for all late night (} 10:00 \; \text{PM} - 7:00 \; \text{AM} \text{)} \; \text{commercial flights, includes unanticipated delays.}$ 

<sup>0.0</sup> flights - Nightly average for commercial flights after 11 PM.

# AIRPORT NOISE VIOLATIONS LGB Current Month & Calendar Year-To-Date Statistics February 2023

	February			Calendar Year-To-Date			
Air Carrier Noise Violations	2023	2022	Change	2023	2022	Change	
American/Mesa/SkyWest/Envoy	0	0		0	0		
Delta/SkyWest Airlines	0	0		0	0		
Hawaiian Airlines	0	0		0	1	-100.0%	
Southwest Airlines	0	0		0	0		
UPS	0	0		1	0	100.0%	
Subtotal	0	0		1	1	0.0%	
Commuter Noise Violations	2023	2022	Change	2023	2022	Change	
American/Mesa/SkyWest/Envoy	0	0		0	0		
Delta/SkyWest Airlines	0	0		0	0		
Subtotal	0	0		0	0		
Non-Commercial Noise Violations	2023	2022	Change	2023	2022	Change	
All GA, Charter & Other	6	6	0.0%	17	9	88.9%	
TOTAL	6	6	0.0%	18	10	80.0%	
Monetary Fines	2023	2022		2023	2022		
Airport Surcharges	\$100	\$0		\$300	\$100		
Consent Decree	\$0	\$0		\$0	\$0		
TOTAL	\$100	\$0		\$300	\$100		

AIRPORT OPERATIONS
<b>LGB Current Month &amp; Calendar Year-To-Date Statistics</b>
February 2023

	February			Calendar Year-To-Date			
Airport Operations (FAA)	2023	2022	Change	2023	2022	Change	
Air Carrier + Commuter Carriers	2,536	2,373	6.9%	5,382	5,142	4.7%	
Air Taxi + General Aviation	24,538	27,536	-10.9%	47,381	50,829	-6.8%	
Military Operations	87	112	-22.3%	148	216	-31.5%	
<b>Total Aircraft Operations</b>	27,161	30,021	-9.5%	52,911	56,187	-5.8%	

### Notes:

0.02% (6 of 27,074) of the Airport's total aircraft operations (Commercial & GA) resulted in an aircraft noise violation.
0.0% (0 of 2,536) of the Airport's Commercial operations (Commercial & Commuter) resulted in an aircraft noise violation.

#### **AIRCRAFT NOISE VIOLATORS** February 2023 FLIGHT # A/C TYPE ORIG/DEST **OWNERNAME** DATE TIME A/D RWY LIMIT STATUS SEL AGA Aviation LLC 2/6/2023 3:04:36 30 C650 89.7 79.0 VIO 2/7/2023 Valley Logistics LLC 0:39:09 30 E55P 86.8 79.0 VIO Airrush Inc 2/13/2023 5:47:59 Α 30 CL60 88.1 79.0 VIO Pardue Hines 2/18/2023 8:10:39 D 26R BE58 94.4 92.0 VIO Aviation LLC Truist Equipment 2/22/2023 6:02:52 D 26R BE9L 83.1 N/A VIO Finance Corp W. Morrison Con-17:16:57 94.9 92.0 2/27/2023 26R C414 VIO sulting Group Inc

#### **DEFINITIONS:**

**A/C Type** — Aircraft Type

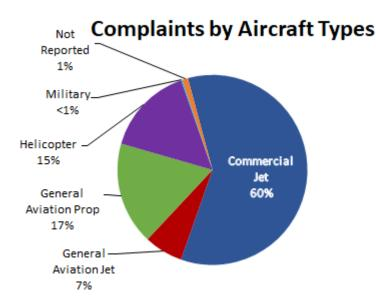
A/D — Arrival/Departure

**RWY** — Runway

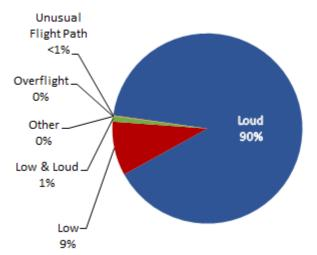
**SEL** — SENEL — Single Event Noise Exposure Level (dBA)

VIO -Violation

# **LGB AIRCRAFT NOISE COMPLAINTS** February 2023

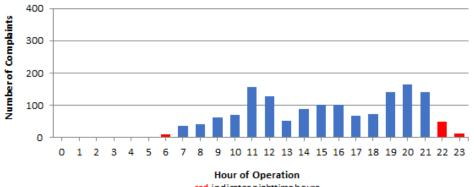


# **Complaints by Concern**



<b>Complaints by Zip Code</b>					
Zip Code	Complaints	Units			
90242	62	1			
90254	2	1			
90278	8	1			
90712	1	1			
90740	3	2			
90805	4	1			
90806	1	1			
90807	65	11			
90808	41	2			
90810	3	1			
90815	1	1			
91364	3	1			
92626	422	1			
92647	708	2			
92648	151	6			
92649	11	2			
92651	7	1			
92660	3	2			
92677	3	1			
92705	2	1			
Not Reported	2	2			
<b>Grand Total</b>	1,503	42			

# **Complaints by Time of Operation**







# **Long Beach Airport**

4100 E. Donald Douglas Drive, Long Beach, CA 90808 www.lgb.org • lgbarpt@longbeach.gov

Administration • (562) 570-2619